# Unit 4 Lesson 2

## Find Out!

Student A Student B



NAME:	1 ME!	2	3	4

### How to Play:

Students A and B: Work with another pair. Write your names in the chart. Then complete the Me! column. Use a check (✔) or cross (✗). Students A and B: Work together to ask, answer, and complete the information in column 2. Then change partners and complete columns 3 and 4.

### Example:

Student A: Do you like pears? Student B: No, I don't. Student A: Does she like pears? Student B: Yes, she does!



Lesson 5

## What Do You Want for Dinner?


Student A



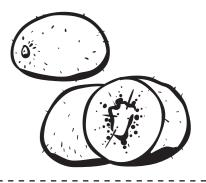





























#### How to Play:

Students A and B: Place the food cards face up in a pile. Place the meal cards face down in a pile. Student A: Pick a meal card. Ask Student B a question. Student B: Choose two food cards and answer the question. Keep the food cards. Put the meal card back in the pile. Continue until all the cards are gone. Then change roles.

Student A: What do you want for dinner? Student B: I want a burger and pie, please.

23




Lesson 5


## What Do You Want for Dinner?

Student B































#### How to Play:

Students A and B: Place the food cards face up in a pile. Place the meal cards face down in a pile. Student A: Pick a meal card. Ask Student B a question. Student B: Choose two food cards and answer the question. Keep the food cards. Put the meal card back in the pile. Continue until all the cards are gone. Then change roles.

Student A: What do you want for dinner? Student B: I want a burger and pie, please.

25